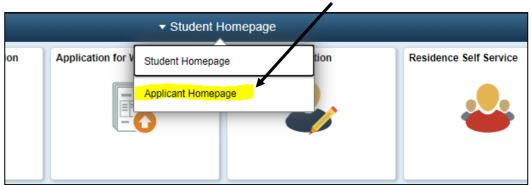
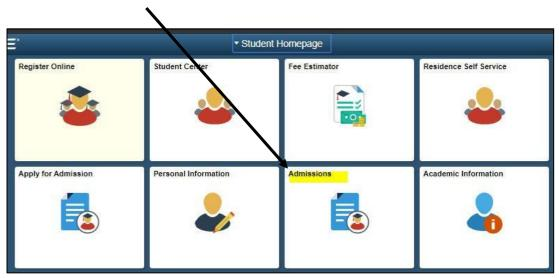
ACCEPTING A PROVISIONAL FIRM OFFER ON THE STUDENT SELF-SERVICE PORTAL

Go to https://self-service.wits.ac.za and log in to the self-service portal with your Person Number and Password – (date of birth YYMMDD).

1. Click on the drop down menu and select applicant homepage



2. Click on the Admissions tile

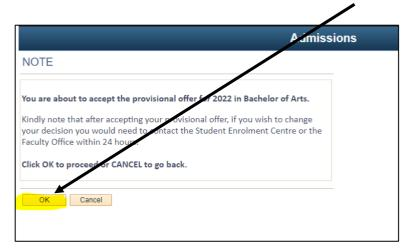


3. Accept the provisional offer

To accept the provisional offer, click on accept as indicated below.



4. Click OK to proceed and confirm your provisional offer acceptance



5. Once you receive the below message you are complete with the process of accepting your provisional offer.

